

FLEECE
Standard fit fleeces
w/ ribbed cuffs

To check your correct size please use the chart below as a guide.

To make it easy these measurements are shown on the graphic opposite.

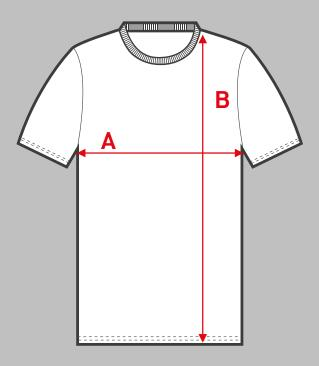
Simply take a garment you already own that fits perfectly, lay it flat and measure the points marked A & B, then pick out your correct size based on those measurements from the guide below.

SIZE	Α	В
XS	21	251/2
S	221/2	261/2
М	23	271/2
L	24	28
XL	25	29
XXL	26	291/2
XXXL	261/2	30

All above measurements are shown in inches

Any further questions please call our sales team on





MENS PRINT T Traditional screenprint T shirt

To check your correct size please use the chart below as a guide.

To make it easy these measurements are shown on the graphic opposite.

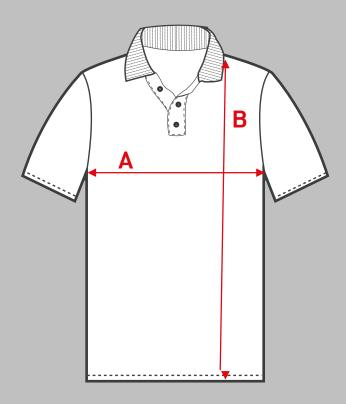
Simply take a garment you already own that fits perfectly, lay it flat and measure the points marked A & B, then pick out your correct size based on those measurements from the guide below.

SIZE	Α	В
S	171/2	27
М	19	28
L	21	29
XL	23	30
XXL	241/2	31
XXXL	251/2	31

All above measurements are shown in inches & are approx - please allow for slight variation

Any further questions please call our sales team on





CUSTOM T & POLO

Custom Panelled Team T Shirts & Polo's

To check your correct size please use the chart below as a guide.

To make it easy these measurements are shown on the graphic opposite.

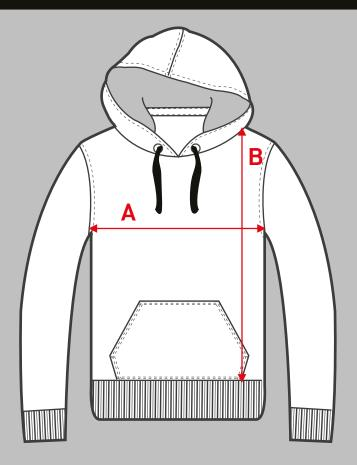
Simply take a garment you already own that fits perfectly, lay it flat and measure the points marked A & B, then pick out your correct size based on those measurements from the guide below.

SIZE	Α	В
S	19	28
М	20	281/2
L	211/2	29
XL	231/2	30
XXL	251/2	31
XXXL	261/2	32

All above measurements are shown in inches & are approx - please allow for slight variation

Any further questions please call our sales team on





PULLOVER HOODIES

Traditional pullover hood with pouch pocket

To check your correct size please use the chart below as a guide.

To make it easy these measurements are shown on the graphic opposite.

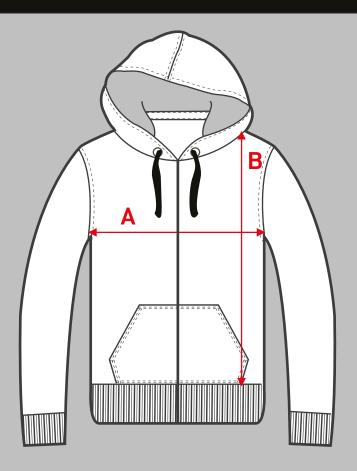
Simply take a garment you already own that fits perfectly, lay it flat and measure the points marked A & B, then pick out your correct size based on those measurements from the quide below.

SIZE	Α	В
XS	191/2	241/2
S	20	25
М	21	26
L	211/2	261/2
XL	22	271/2
XXL	23	281/2

All above measurements are shown in inches & are approx - please allow for slight variation

Any further questions please call our sales team on





FULL ZIP HOOD

Deluxe team hoods with full zip

To check your correct size please use the chart below as a guide.

To make it easy these measurements are shown on the graphic opposite.

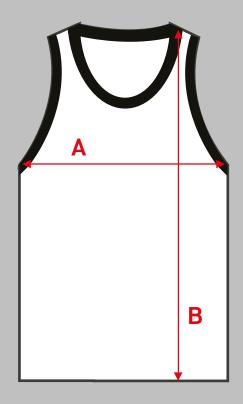
Simply take a garment you already own that fits perfectly, lay it flat and measure the points marked A & B, then pick out your correct size based on those measurements from the guide below.

SIZE	Α	В
XS	22	25
S	221/2	26
М	23	27
L	24	28
XL	25	281/2
XXL	26	29
XXXL	27	30

All above measurements are shown in inches

Any further questions please call our sales team on





SPORTS VEST

Mesh printed Vest

To check your correct size please use the chart below as a guide.

To make it easy these measurements are shown on the graphic opposite.

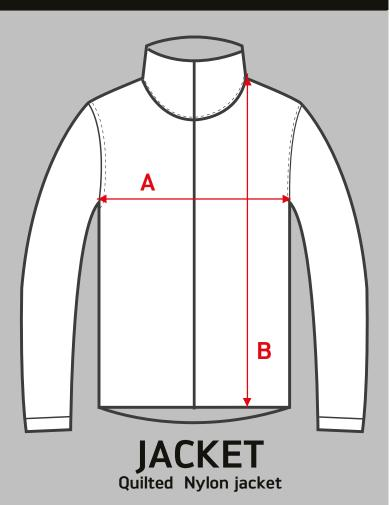
Simply take a garment you already own that fits perfectly, lay it flat and measure the points marked A & B, then pick out your correct size based on those measurements from the guide below.

SIZE	Α	В
S	17	28
М	18	29
L	20	30
XL	21	301/2
XXL	23	311/2
XXXL	241/2	321/2

All above measurements are shown in inches & are approx - please allow for slight variation

Any further questions please call our sales team on





To check your correct size please use the chart below as a guide.

To make it easy these measurements are shown on the graphic opposite.

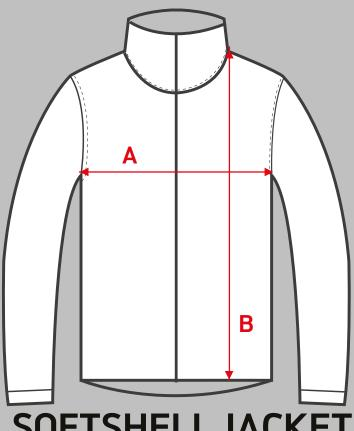
Simply take a garment you already own that fits perfectly, lay it flat and measure the points marked A & B, then pick out your correct size based on those measurements from the guide below.

SIZE	Α	В
XS	231/2	261/2
S	24	27
М	241/2	29
L	251/2	29
XL	26	30
XXL	261/2	30
XXXL	281/2	301/2

All above measurements are shown in inches & are approx - please allow for slight variation

Any further questions please call our sales team on





SOFTSHELL JACKET

Slim fit bonded fleece full zip jacket

To check your correct size please use the chart below as a guide.

To make it easy these measurements are shown on the graphic opposite.

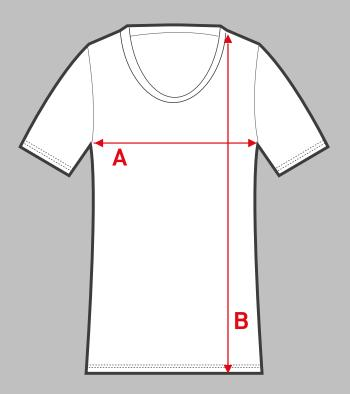
Simply take a garment you already own that fits perfectly, lay it flat and measure the points marked A & B, then pick out your correct size based on those measurements from the guide below.

SIZE	Α	В
XS	20	25
S	21	261/2
М	211/2	271/2
L	22	281/2
XL	231/2	29
XXL	24	291/2
XXXL	241/2	31

All above measurements are shown in inches & are approx - please allow for slight variation

Any further questions please call our sales team on





LADIES TRADITIONAL T

Traditional ladies fit printed T

To check your correct size please use the chart below as a guide.

To make it easy these measurements are shown on the graphic opposite.

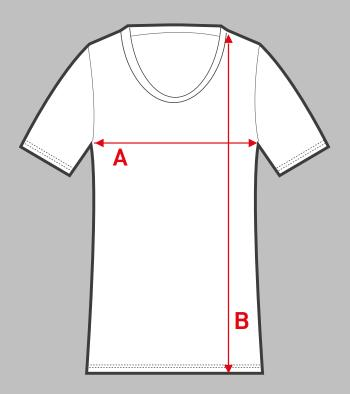
Simply take a garment you already own that fits perfectly, lay it flat and measure the points marked A & B, then pick out your correct size based on those measurements from the guide below.

SIZE	Α	В
S	15 ^{1/2}	231/2
М	161/2	25 ^{1/2}
L	18	27
XL	19	271/2
XXL	21	28

All above measurements are shown in inches & are approx - please allow for slight variation

Any further questions please call our sales team on





LADIES
PANEL T
Ladies panelled team T

To check your correct size please use the chart below as a guide.

To make it easy these measurements are shown on the graphic opposite.

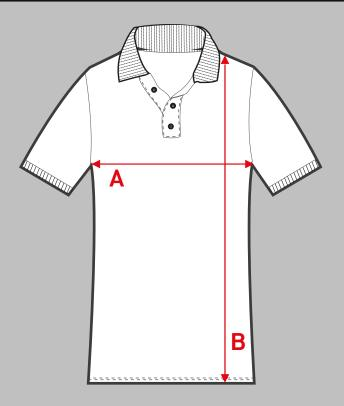
Simply take a garment you already own that fits perfectly, lay it flat and measure the points marked A & B, then pick out your correct size based on those measurements from the guide below.

SIZE	Α	В
XS	14	241/2
S	15	25
М	16	26
L	17	26
XL	181/2	27

All above measurements are shown in inches & are approx - please allow for slight variation

Any further questions please call our sales team on





LADIES POLO
Ladies Fit Team Polo

To check your correct size please use the chart below as a guide.

To make it easy these measurements are shown on the graphic opposite.

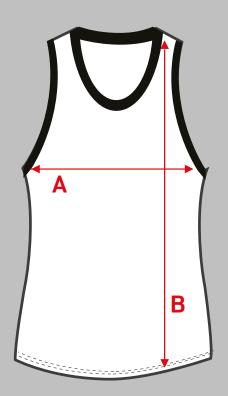
Simply take a garment you already own that fits perfectly, lay it flat and measure the points marked A & B, then pick out your correct size based on those measurements from the quide below.

SIZE	Α	В
XS	16	23
S	161/2	231/2
М	17	24
L	18	241/2
XL	181/2	25

All above measurements are shown in inches & are approx - please allow for slight variation

Any further questions please call our sales team on





LADIES VEST

To check your correct size please use the chart below as a guide.

To make it easy these measurements are shown on the graphic opposite.

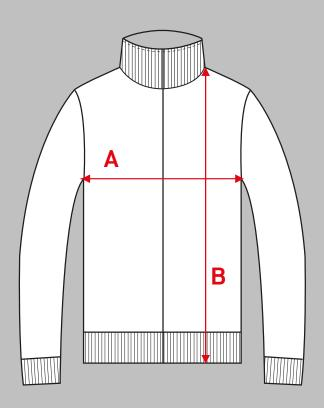
Simply take a garment you already own that fits perfectly, lay it flat and measure the points marked A & B, then pick out your correct size based on those measurements from the guide below.

SIZE	Α	В
XS	16	24
S	161/2	25
М	17	251/2
L	171/2	26
XL	18	261/2

All above measurements are shown in inches & are approx - please allow for slight variation

Any further questions please call our sales team on





LADIES TRACK TOP

Ladies Fit full zip sweat jacket

To check your correct size please use the chart below as a guide.

To make it easy these measurements are shown on the graphic opposite.

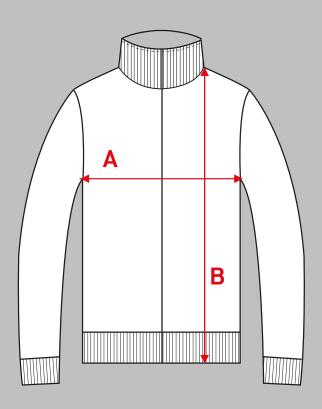
Simply take a garment you already own that fits perfectly, lay it flat and measure the points marked A & B, then pick out your correct size based on those measurements from the quide below.

SIZE	Α	В
XS	171/2	22
S	181/2	23
М	19	24
L	20	241/2
XL	201/2	251/2

All above measurements are shown in inches & are approx - please allow for slight variation

Any further questions please call our sales team on





KIDS OUTERWEAR

Jackets, Softshells, Zip Hoods

To check your correct size please use the chart below as a guide.

To make it easy these measurements are shown on the graphic opposite.

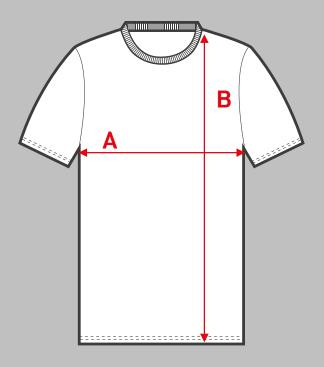
Simply take a garment you already own that fits perfectly, lay it flat and measure the points marked A & B, then pick out your correct size based on those measurements from the guide below.

SIZE	Α	В
3/4yrs	15	181/2
5/6	16	19
7/8	17	201/2
9/11	18	21
12/13	19	22

All above measurements are shown in inches & are approx - please allow for slight variation

Any further questions please call our sales team on





KIDS T SHIRTS
Panelled Team T Shirts

To check your correct size please use the chart below as a guide.

To make it easy these measurements are shown on the graphic opposite.

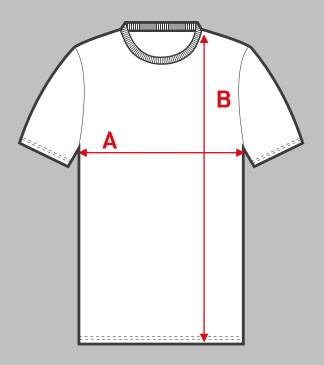
Simply take a garment you already own that fits perfectly, lay it flat and measure the points marked A & B, then pick out your correct size based on those measurements from the guide below.

SIZE	Α	В
2/3yrs	111/2	15
3/4	121/2	17
5/6	14	19
7/8	15 ^{1/2}	21
9/11	17	23

All above measurements are shown in inches & are approx - please allow for slight variation

Any further questions please call our sales team on





KIDS T SHIRTS

Basic printed T Shirt

To check your correct size please use the chart below as a guide.

To make it easy these measurements are shown on the graphic opposite.

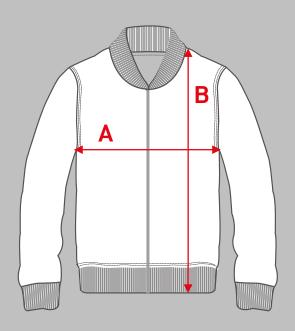
Simply take a garment you already own that fits perfectly, lay it flat and measure the points marked A & B, then pick out your correct size based on those measurements from the guide below.

SIZE	Α	В
3/4	13	171/2
5/6	141/2	181/2
7/8	151/2	21
9/11	16	211/2

All above measurements are shown in inches & are approx - please allow for slight variation

Any further questions please call our sales team on





BABY JACKETS

Team related jackets for the track stars of the future

To check your correct size please use the chart below as a guide.

To make it easy these measurements are shown on the graphic opposite.

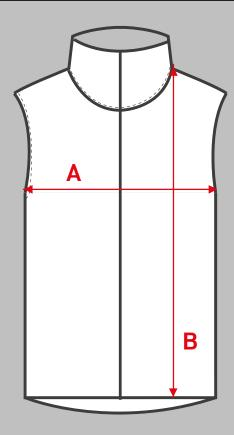
Simply take a garment you already own that fits perfectly, lay it flat and measure the points marked A & B, then pick out your correct size based on those measurements from the guide below.

SIZE	Α	В
6/12months	11	131/2
12/18	12	14
18/24	121/2	15
24/30	13	151/2

All above measurements are shown in inches & are approx - please allow for slight variation

Any further questions please call our sales team on





BODYWARMER
Ouilted outerwear

To check your correct size please use the chart below as a guide.

To make it easy these measurements are shown on the graphic opposite.

Simply take a garment you already own that fits perfectly, lay it flat and measure the points marked A & B, then pick out your correct size based on those measurements from the guide below.

SIZE	Α	В
XS	22	25
S	23	251/2
М	24	26
L	241/2	27
XL	25	27
XXL	25 ^{1/2}	28
XXXL	25 ^{1/2}	29

All above measurements are shown in inches & are approx - please allow for slight variation

Any further questions please call our sales team on